

OUR 3 WHOLLY OWNED FACTORIES IN CHINA

With factory area of 30,000m² and production capacity 100,000m²/y, Doorwin can assure you timely delivery and the manufacturing lead time can even be shortened to 18 days. For better serving our VIP client, we have developed various products lines to meet all our clients highly custor used requirements. Dourwin has been dedicating to the research of energy efficient, eco-friendly and cost-effective products and have made great progress in the heat-insulation, strength waterproof sound-insulation, enti-condensation technology. Our fineduct has been evaluated in full compliance with NFRC requirements to the standards.

" 18 DAYS MANUFACTURING LEAD TIMES "





Million-Dollar Project 18 Days manufacturing lead times

North America Certified Manufacture

On-Site Technical Support Available For 39 Cities Within 48 Hours

On-Time Shipment Protection, Late-De ivery Refund

Transferable 10 Yea


ACCREDITATION AND CERTIFICATE

Testing in accordance to AAMAWDMA/CSA 101/I.S.2/A440-11(NAFS 2011- North American Fenestration Standard / Specifications for Windows Doors and Skyl ghts)





















TEST REPORT















AFTERSALES SERVICE

Costomer satisfaction is our most important goal. Doorwin comes with a complete ecosystem of installation and support services.

Transferable 10 years warranty

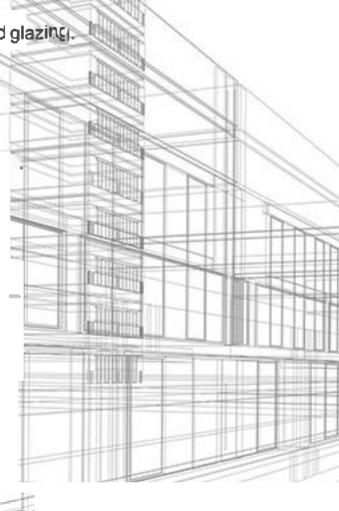
- 10 years against glass unit failure(hermetic failure) on factory fitted glazing)
- 10 years against manufacturing defects
- 10 years against ironmongery failure
- 5 years parts and abour & add tonal 5 years only

pledges to provede service consu ation within 24 hours g obally

Sales Contact

doumm@msn com

Https://www.vendvit.ca

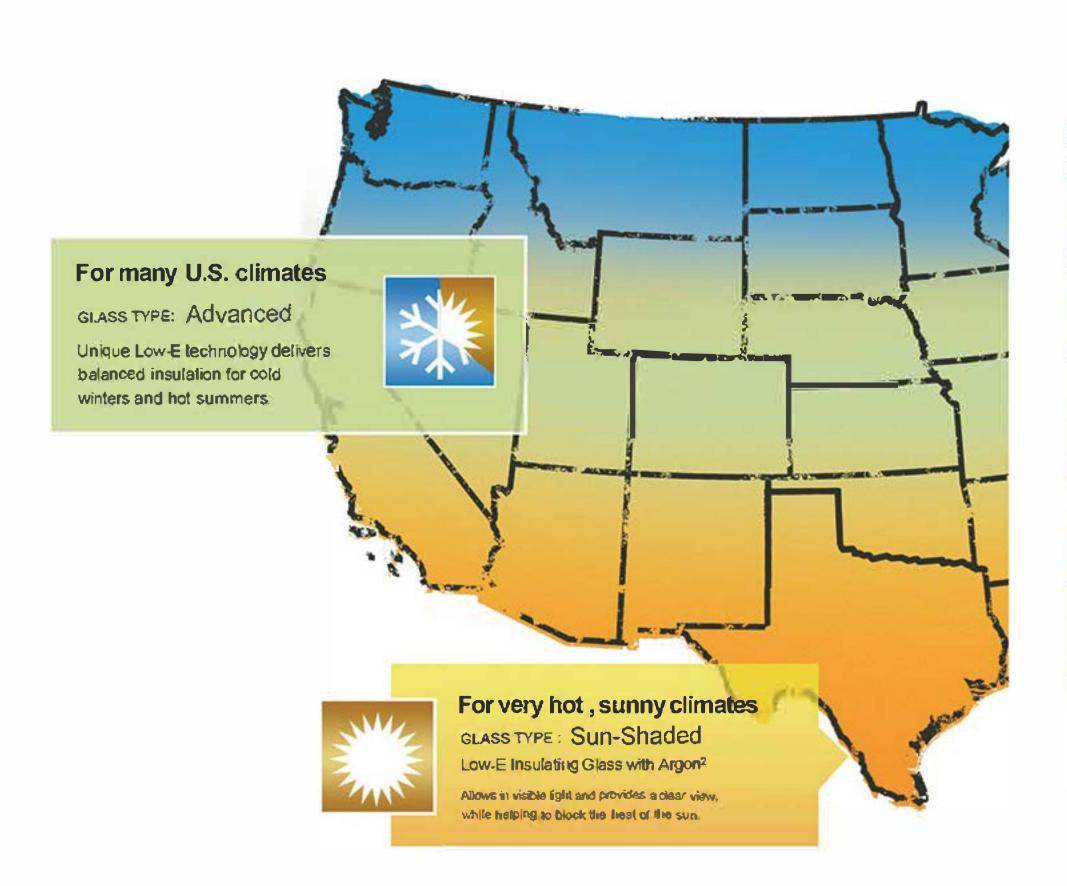


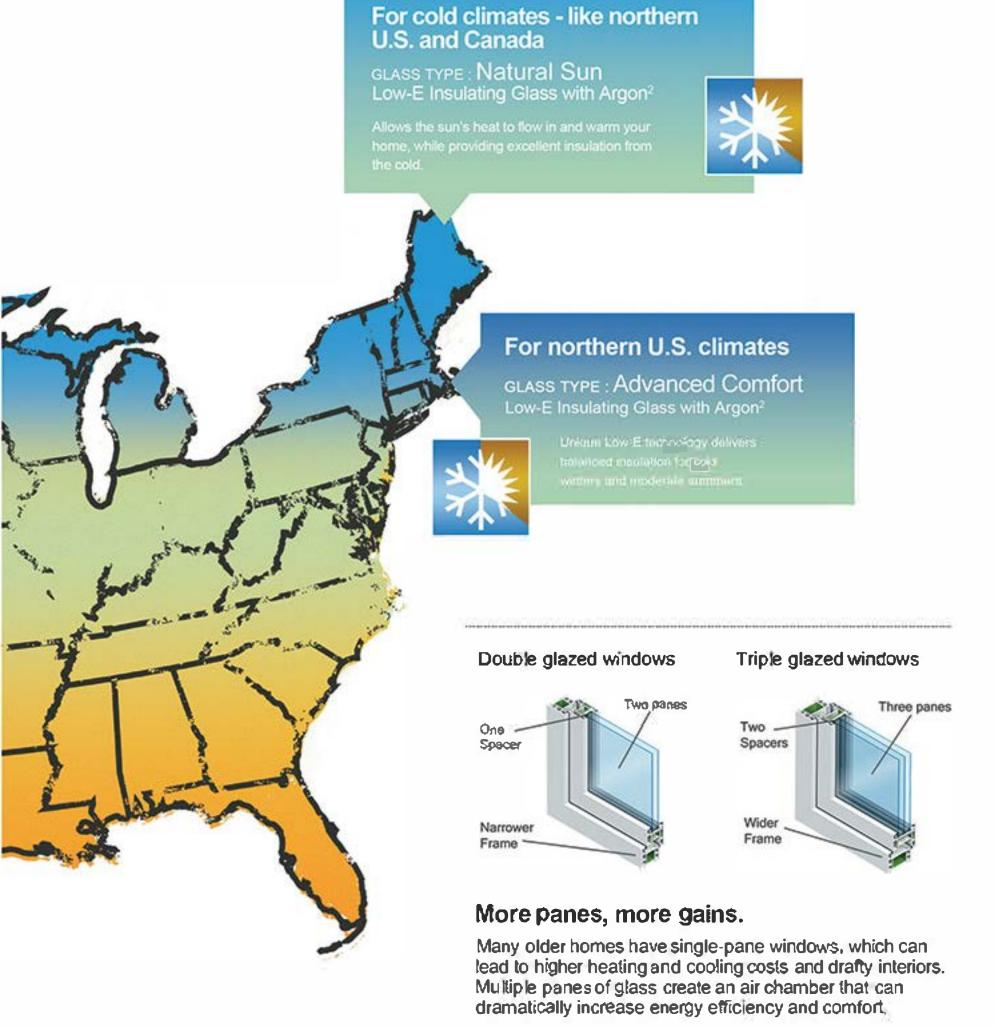
COMFORT IN. Weather out.

Low-E Glass Collect on feature our most innovative and energy-saving choices, designed for your specific needs

Our product has been evaluated in full compliance with NFRC requirements to the standards.

U-factor: 0.18 Bth/hr ft2 F







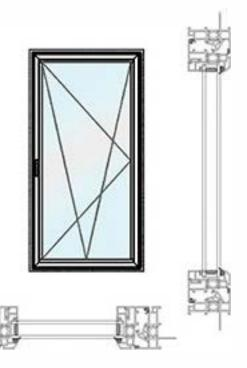
Our exclusive Ultra-Narrow Frame is 35% slimmer than the regular frame. Ultra-Narrow Frame 4 1/2 in

S70-Series • ULTRA-NARROW FRAME TILT TURN WINDOWS

CONTEMPORARY STYLE · Maximum light and flexibility



- * Sobinco chrono invision go concealed hinge provides excellent strength and durability without sacrificing aesthetics.
- *A slim frame deserves a slim handle. Our escutcheonfree handle does away with the traditional cover plate for a minimalist, modern feel.



TECHNICAL CHARACTERISTICS				
Aluminum Profile Thickness		1. 8mm		
Visible Width (Outside)	Frame	14mm		
	Sash	39mm		
Profile Depth	Frame	70mm		
Prome Depth	Sash	70mm		
Glass (Thickness)		28mm		





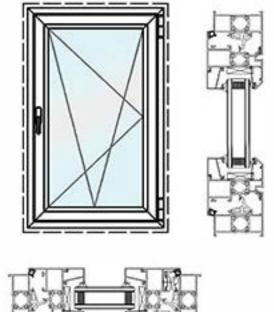
A61-Series • ENERGY EFFICIENT TILT TURN WINDOWS

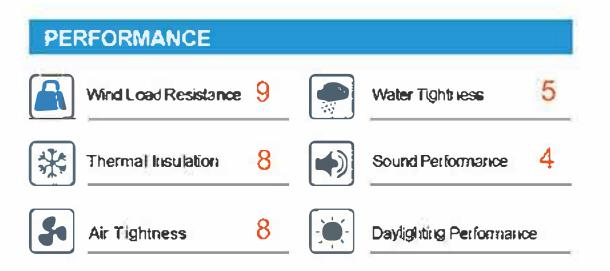
Up to 31% energy savings on your heating and cooling bills



- *Integrating with the top grade hardware from Europe, the maximum bear loading has been increased to 170kg sash.
- * The standard 35mm glass thickness can fit for various glazing such as triple glazing and louver glass.

TECHNICAL CHARACTERISTICS			
Atuminum Profile Thickne	99	1,6mm	
Visible Width (Outside)	Frame	39mm	
	Sash	\$1mm	
Profile Depth	Frame	61mm	
Profile Deptil	Sash	70mm	
Glass (Thickness)		35mm	







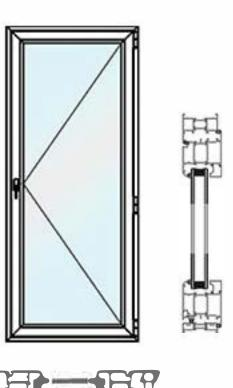
ALUMINUM DOOR



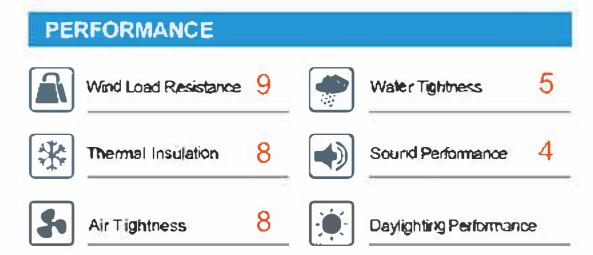
A75-Series - SECURITY CASEMENT INSIDE / OUTSIDE DOORS



- * To ensure the security, A series doors apply the multi-point locking system which possesses the top class of anti-burglar function in Europe.
- *A series doors have diverse designs such as single panel, double panels and exit door, etc. Equipping with intelligent system, it can not only be used as the entance door in apartments or hotels, but also can be applied in public buildings.



Aluminum Profite Thickne	\$\$	2.0mm
1 C	Frame	4 5mm
Visible Width (Outside)	Sash	96mm
Deside Denis	Frame	75mm
Profile Depth	Sash	84mm
Slass (Thickness)		39mm







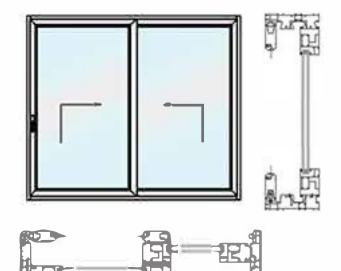
A-Series • ULTRA-HIGH ULTRA-WIDE LIFT SLIDING DOORS

ULTIMATE SOLUTION - Superior visual enjoyment



- * The load bearing capacity is up to 400kg per panel, which will satisfy the demand for larger opening space, and offer superior visual enjoyment.
- *Any arrangements of opening ways are available for products less than 6 panels, which meets the needs of custom design.

TECHNICAL CHARACTERISTICS				
Aluminum Profile Thickne	ss	2:0mm		
Visible Width (Outside)	Frame	40mm		
	Sash	95mm		
Profile Depth	Frame	210mm		
	Sash	55mm		
Glass (Thickness)		34mm		







*Configuring two to eight panels. it can create an opening up to 21' wide by 8' high. That's large enough to extend the interior right out into the garden or the veranda, or to





BUILT-IN SHUTTER

\$1 SE

MANUALLY CONTROLLED / ELECTRONIC REMOTE CONTROL

- * The factury built- n shutter by technology comprises an a uminum frame with integrated binds sealed between insulated glasses. They ensure max mum energy efficiency by giving you precise manual or electronic control over the heat and sunlight entering the room.
- * bult-n shutter dramatically reduces HVAC costs and allows for easy adjustment of sunlight and heat entering the room. And t prevents Liv rays from damaging interior decorations.







WOODEN WINDOW



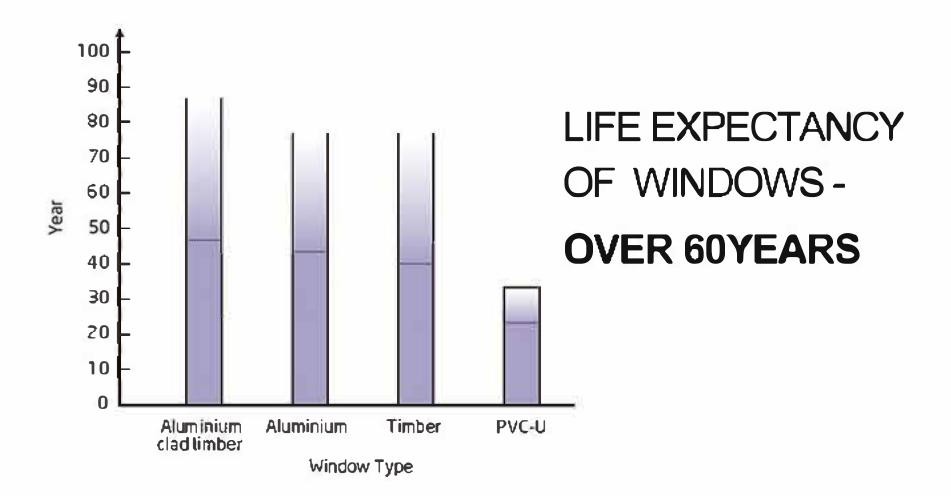


High performance timber windows and doors for energy efficiency

U-VALUES AS LOW AS 0.18 BTH/HR FT2 F

Timber windows last a lifetime. Look around and you will see that in our historic buildings some have been in situ for over 150 years. The way our windows have been designed and engineered ensures the lowest maintenance required and low cost in use over field life cycle.

This makes them the best choice for social housing projects, and new or refurbished council housing stock, where quality is essential for life cycle costing. Even more so in privately financed leased back projects.



A comparison of the useful service life of a variety of window types

Low u values – long life cycle

Energy efficient alu-clad limber windows can be supplied with a will value of 0.188th/hr-ft2-F, (using triple glazing) which achieves the high annual energy consumption targets

A lower u value high performance window product, with supreme airtightness and some passive solar gain, achieves massive savings elsewhere in the build programmed particularly in the mechanical and engineering and insulation packages, resulting in lower energy consumption figures and more than meeting the targets set.

American-Style

Crank Open Casement Window

CONFIGURATION WOOD COLLECTION ALUMINUM TREATMENTS



U-factor: 0.20 Bth/hr-ft2-F

STANDARD CONFIGURATIONS
☐ AMERICA ORIGIN BRAND TRUTH HARDWARE SYSTEM
☐ FULLY TEMPERED DOUBLE GLAZING
☐ (Triple Panes, Low-E Insulating Glass With Argon Gas Available)
☐ FULL DIMIDED LIGHT GRILLE
☐ SEAMLESSLY WELDED JOINT TECHNOLOGY
☐ REMOVABLE MOSQUITO SCREEN

WOODCOLLECTION

Whichever you choose, our wooden window will be naturally appearing and ture to your home's architectural



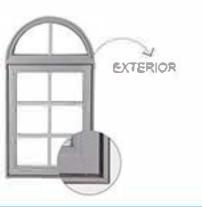
ALUMINUM TREATMENTS

We offer a wide range of other colors from a standardised palette These colors are carefully selected based on the most popular choices both nationally and internationally,

Jet Black RALIKOS	Anthracte Grey RAL7016	Dusty Grey RAL7007	Basalt Grey RAL7012	
Window Grey RALTOKO	Sák Grey RALTON	Grey Brown RAL8019	Nut Brown RALS011	White aluminium
Pod	Brillant Blue	Moss Green	Ovster White	Grey aluminum

SEAMLESSLY WELDED JOINT TECHNOLOGY

Virtually maintenance free, aluminum clad timber windows have an extruded alumnum exter or with industrial strength paint for superior resistance to fad ng and flaking.



HARDWARE SYSTEM ACCESSORIES OPENING WAYS



AMERICAN ORIGIN BRAND ANTI-THEFT AND AFTI-SKID FUNCTION HARDWARE SYSTEM

The smooth control folding hardware systems allow for easy operation with a simple lum of the handle.





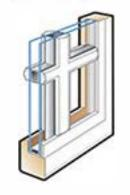
The lock is engineered to secure eesement windows firmly at multiple points with just one handle. It also features a 'reach ent" action that pulls in the sash for a weatherlight seal.





FULL DIVIDED LIGHT GRILLE

Duplex glazing bars combine 28mm wide aluminium exteriorand 28mm wide wooden interior, secured to the glass with an additional spacer in between, giving the appearance of divided panes.



INTERIOR GRILLE WIDTHS 7/8"

CUSTOM SIZES

Available in custom sizes and without a nailing flange to fit into your existing opening, making installation quick and easy.



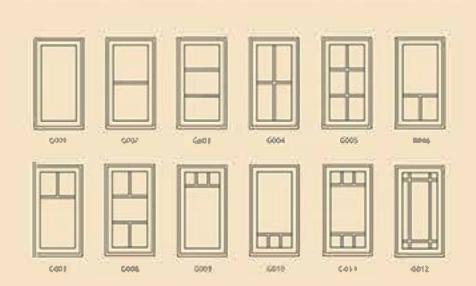
SCREEN OPTIONS

Removable Mosquito Screen





GRILLE STYLES



OPENING WAYS

Push Out French Casement







European-Style

Tilt And Turn Window

CONFIGURATION WOOD COLLECTION ALUMINUM TREATMENTS

The Electroplating Handle

Can Be Used Repeatedty.

The Friction Stay Can Even Work

Lastingly More Than 200 000 Times.

HARDWARE SYSTEM ACCESSORIES OPENING WAYS

GERMANY ORIGIN BRAND ANTI-THEFT AND AFTI-SKID FUNCTION HARDWARE SYSTEM

BETWEEN THE GLASS ART GLASS

You can order Doorwin's between-the-glass art

glass. Color palettes and accent jewels for custom combinations are predetermined by style of art glass.



WOOD COLLECTION

Whichever you choose, our wooden window will be naturally appealing and ture to your home saidhitectural



U-factor: 0.18 Bth/hr-ft2-F

STANDARD CONFIGURATIONS

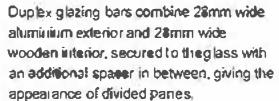
- GERMANY ORIGIN BRAND ROTO/S EGENIA HARDWARE SYSTEM
- ☐ FULLY TEMPERED DOUBLE GLAZING
- ☐ (Triple Panes, Low-E Insulating Glass With Algon Gas Available)
- ☐ FULL DIVIDED LIGHT GRILLEAVAILABLE
- ☐ SEAMLESSLY WELDED JOINT TECHNOLOGY
- MANUAL, ELECTRIC MOSQUITO INVISIBLE SCREENS AVAILABLE

ALUMINUM TREATMENTS

We offer a wide range of other colors from a standardised palette. These colors are carefully selected based on the most popular choices both nationally and internationally.









INTERIOR GRILLE



WIDTHS 7/6"

ALUMINUMCLAD EXTERIORS

Seamlessly Welded Joint are stronger and more



SCREEN OPTIONS

The Multi-Point Locks Have Fewer Parts, But Per Lock Point Can

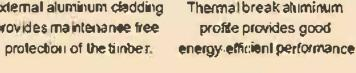
Hold 400 the and are More Resistant to Insect and Light Infiltration.

Different Options Of Screen Mesh Available



DIFFERENT TYPES

External aluminum cladding provides maintenance free





WOODEN WINDOW WITHEXTERIOR ALUM MIM CLADOING



THERMAL BREAK ALUMINUM WINDOW WITH NIERIOR WOOD CLADEING

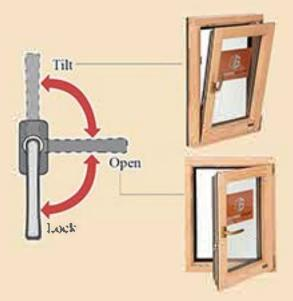


Professional wood treatment

-- FINGER JOINT WOOD

SOLID WOOD WINDOW

OPENING WAYS





European-Style

Push Out Casement Window

CONFIGURATION WOOD COLLECTION ALUMINUM TREATMENTS

WOOD COLLECTION

Whichever you choose, our wooden window will be naturally appealing and ture to your home's architectural





U-factor: 0.20 Bth/hr-ft2-F

STANDARD CONFIGURATIONS

- ☐ GERMANY ORIGIN BRAND ROTO/SIEGENIA HARDWARE SYSTEM
- ☐ FULLY TEMPERED DOUBLE GLAZING
- ☐ (Triple Panes, Low E Insulating Glass With Argon Gas Available)
- ☐ FULL DIMDED LIGHT GRILLEAVAILABLE
- ☐ SEAMLESSLY WELDED JOINT TECHNOLOGY
- MANUAL, ELECTRIC MOSQUITO INVISIBLE SCREENS AVAILABLE

ALUMINUM TREATMENTS

We offer a wide range of other colors from a standardised palette. These colors are carefully selected based on the most popular choices both nationally and internationally.



WINDOW OPENING CONTROL DEVICE

willdow opening control device option limits the easement sash opening to 4" or less when engaged.



HARDWARE SYSTEM ACCESSORIES

OPENING WAYS

GERMANY ORIGIN BRAND ANTITHEFT AND AFTI-SKID FUNCTION HARDWARE SYSTEM

The Electroplating Handle Can Be Used Repeatedly.



The Sash limiter allows you to safely open your window on windy days



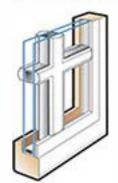
The Multi-Point Locks Have Fewer Parts, But Per Lock Point Can Hold 400 fbs and are More Resistant to Insect and Light Infiltration.





FULL DIVIDED LIGHT GRILLE

Duplex glazzing bars combine 28mm wide aluminium experier and 28mm wide wooden interior, secured to theglass with an additional spacer in between, giving the appearance of divided panes,





INTERIOR GRILLE

ALUMINUM-CLAD EXTERIORS

Seamlessly Welded Joint are stronger and more artixtic.



CUSTOM SIZES

Available in custom sizes and will jout a nailing flange to fit into your existing opening, making installation quick and easy.



DIFFERENT TYPES

External aluminum cladding provides maintenance free protection of the simber.



WOODEN WINDOW WITH EXTERIOR AI UM NUM CLADOING

Thermal break alumnum profile plovides good energy-efficient performance




THERMAL BREAKALUM NUM WINDOW WITH INTERFOR WOOD CLADEING

OPENING WAYS









Explore the Possibilities

SPECIALTY SHAPE WINDOW


ROUND TOP POLYGONS FIXED LIGHT





SIGNATURE PRODUCTS

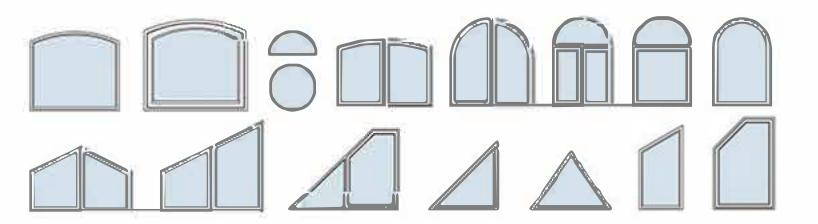
Whatever your business requires, or need something totally unique, wrioffer a bout on 1 i



SHAPES & CONFIGURATIONS ART GLASS COLOUR OPTIONS FULL DIVIDED LIGHT GRILLE

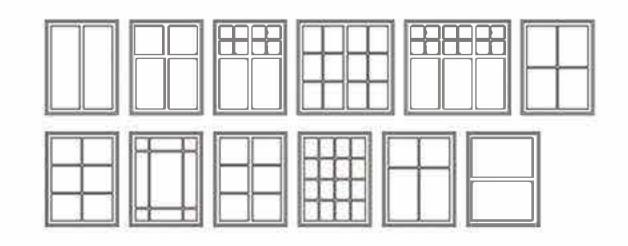
SHAPES & CONFIGURATIONS

It's not an exhaustive list of combinations, shapes and sizes, contact us for further guidance.



FULL DIVIDED LIGHT GRILLE

Duplex glazing bars combine 28mm wide attiminium exterior and 28mm wide wooden interior, secured to the glass with an additional spacer in between giving the appearance of divided panes. When you need something totally unique we provide tailored solutions and endless opportunities for medifying and customizing DOORWIN products





ART GLASS COLOUR OPTIONS

You can order ait glass designs in standard colour patettes or create custom combinations. Color patettes and accent jewels for custom combinations are predetermined by style of art glass. For more on custom capabilities,









Eucalyptus Design Queen Anne Design

Victoria Design

Auto & Crafts Design











WOOD GLASS DOORS

Doorwin timber products offer an all all round, sustainable door solution. A double glazed casement, with external aluminum cladding availables, as well as extremely good thermal performances are making this range more and more popular.

GERMANY STYLE ALU-CLAD WOOD GLASS DOOR

BUILT- IN SHUTTER

French door with till and tum

operation, mosquito net and built-in



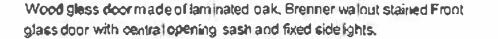
GLAZED WALL WITH FRENCH DOOR

DOUBLE GLAZING FRENCH DOOR WITH A FIXED SIDELIGHT AND AN ARCHED TOP TRANSOM

COMMERCIAL-GRADE PERFORMANCE DESIGNED FOR DURABILITY AND TO MINIMIZE AIR AND WATER INFILTRATION.

- * Energy efficient double glazing give a best U-value of 0.1\$8th/hr ft2F overall
- *Laminated(engineered) frames constructed from FSC certified Pine/Oak prevent warping and twisting.
- * External aluminum cladding provides maintenance free protection of the timber
- *Aluminum is powder coated to a range of 250 RAL Classic cobrs.









SOLID WOOD ENTRY DOORS

American Style Soid Wood; Entry Doors, designed with a single sash or with a symmetric and asymmetric sashes, present different esthetic solutions, from the traditional to the contemporary style up to custom zed design. All entry doors can reach the maximum degree of anti-intrusion safety according to the materials and hardware used. Furthermore, entry doors can be provided with specific features for assuring acoustic performances.



AMERICAN STYLE

SOLID WOOD ENTRY DOORS

DOUBLE ARCHED TOP DOORS

kil ed workteam are willing to i assist in all your needs. All of them have moren than 10 years wood door producing experience.



CHESTNUT STAINED OAK



One sash entry door made of chestnut stained oak





WHITE BRUSHED OAK













Private House

Newport Beach, CA USA

Product Disonbuon:

- Teak vidod clad atumita im window
- French casement wandow with gride design



"... They are great, look very nice...
I may have the opportunity to connect you with a promising Door/Window distributor..."

Private House

Laguna Road Santa Rosa, CA, U.S.A

Product Discribtion:

- Thermal break acuntificing window With interior oak vivood cladding
- French window with arched fixed transem

John, Homeowner

"...I looked in both Europe and Asia and orderedsamples form a number of suppliers. Once I saw the samples, it wasclear that Doorwin of ered the best combination of technology, quality and price... I could not be more pleased with the quality, fit and finish of the product I highly recommend the Doorwin Group for allyour window and door needs. One more thing, they are great people towork with."







Mark, Contractor

Private House

NEW JERSEY USA

- Alu-clad pak wood visidow

- French casement wondow with gifte design

- Arched top French casement window with gible

Product Disenboon:

".. the windows and doorsare beautiful and everybodycomments on how nicely the work was done...."

Mosque

Mississauga, ONTARIO, CANADA

Product Disension

- Alu cladoak wood window
- Arched top windowframe with carved glass
- Arched feed transomand bottom rectangle awning which
- Alu-cladoak wrood enti y door
- Double glazing wood glass door with arched top



"...The windows look fantastic and everyone is very happy....The finishing and workmanship is very good..."



Private House

San Diego, CA, U.S.A

Product Discription

- Oak wood clad thermal break afursimum window
- Till turn window
- Two lite window with one specially window and one fixed lite



Patric, Homeowner

"...1They look amazing! Thx Vincent for ur help, it's definitely worth the wait."

Private House

San Diego, CA, U.S.A

Product Discribation:

- Atu cladift sliding door
- Double glazing French casement door



John, Builder

"...they look great, thanks vincent.."



Resort

TURKS AND CAICOS ISLANDS, BWI

Product Discretion

- Thermal break akuninum window with bult-in
- Trittum casement window with arched top fored
- transam - Solid red makwood entry doors

Marco, Contractor

"...They look great you might have to fly here for a video of the property to promete your windows and doors."

Private House

Boston, Massachusetts. USA

Product Discribtion

- White powder coabing Thermal break alternitum wobnew enurs signiz
- Write powder coating thermal break altununtum
 picture window with grille design



"We just finished all the installation and everything is perfect. It is my first time importing from China, but it turns out to be a wonderful experience, you helped a lot on my project."





Private House

NEW JERSEY USA

Product Discribbon

- Alu-cladoak wood window
- French casement vandons with grille design Asched top Freich casement window will grille



Private House

San Diego, CA. USA

Product Diserbijon:

- Pine wood winder
- French casement window with griffe design



Private House

Seattle, WAU.SA

Product Dischabon

- Alu-ctad pak wood vindow
- Push out casement window with grille design French casement window with Gille design

Janice, Homeowner

"...The windows have been a really positive experience. We like them a lot And they seem really well made.

Private House

Princeton, NEW JERSEY, U.S.A.

- Black powder coating thermal break aluminum
- Germanystylenit ium wuldow Black powder coating sliding door

Nancy Homeowner

"...It is absolutely beautiful and very high quality. We loved it"

Mike, Designer

"...The wood windows look very good. The Chinese have always had some difficulty with finishes..."

Swimming Pool Enclosure

VALLEYFILED, CANADA

Product Discribbon

- Curtain Wall with Life Slide Ocor



llie. House owner

"Your window per formance is excellent, outside is very sold white inside is very warmin Winter And the heat is kept inside and make my swimming pool warm and confortable."

Private House

Los Angeles, CA. U.S.A.

Product Discribinoo!

- Thermal break asunurum uttra skin frame window
- Germany style tilt lixn window
- Ultra-slim frame picture window



Jack, Home owner

10

"...The windows are exactly what I am looking for and the quality is more than perfect. Thanks for your help, Jeff..."



Private House

WINDSOR, CANADA

Product Discribion

- Oak Wood Window With Extenor Alustranum Cladding
- Tilt Turn Windows With Builtin Shurner and Reflective Glass

Elena, Home owner

"...windows arealready installed, they are awesome and we LOVE them very much you guys arevery professional and the drawings you provided help us a lot on the installation."

Private House

WINDSOR, CANADA.

Product Orscribtion

- Oak Wood Window With Exterior Aluminum Cladeing
 Tili: Torn Windows With Built- in Shutter and Reflective Class



Ovidiu, Homeowner

"...your windows are with very good quality and nice looking, and overall it is agreat investment for us, thank you very much for your support "

W ...